





## **Take the Scenic Route**

The Winnebago Sightseer® invites you to open your eyes to great value and good times in Class A comfort. Four floorplans deliver your perfect living experience built to Winnebago Industries'® exacting standards. This year, LED ceiling lights bring energy efficiency to a coach already loaded with premium features such as Corian® countertops in the galley, MCD solar/blackout roller shades (MCD blackout roller

shades in the galley), and Ultraleather™ cab seats. The 35G delivers exceptional travel flexibility with the inLounge™ extendable sectional sofa and movable inTable.™ For additional sleeping space, add the StudioLoft™ drop-down cab bed to any floorplan. Make time to take the scenic route in your Winnebago Sightseer.



**Recognized Quality** The RV Dealers Association bestows its annual Quality Circle Award based on dealer ratings to the manufacturers that provide exceptional products, service and support. Only one manufacturer has received this honor for seventeen consecutive years: Winnebago Industries.®



## **Best in Class**

See how Winnebago Industries takes motorhome design and function to the next level, and why we've earned the right to be called the Most Recognized Name in Motorhomes.®



Click on this icon throughout the brochure to link to more information on the web.







The  $inLounge^{m}$  becomes exactly what you need it to be; a sofa, dining seating, or an additional space for sleeping.



The **Dash Workstation** is the perfect place to plan your trip.



The multi-functional **inTable**™ does it all; a coffee table or counter extension, end table, or flexible dining for six.



Keep your clothes fresh and clean wherever you are when you add the available **Washer/Dryer** (33C, 35G).







With four distinct floorplans, the Sightseer offers something for everyone. Kick back and relax in the Ultraleather™ hoop-base recliner with a built-in footrest. It reclines, swivels, and can be moved to your favorite spot when you're not traveling. From the available Rest Easy® sofa (33C), or the inLounge™ and optional fireplace (35G), to the Extendable Sectional Sofa (36V) – the Sightseer offers many popular features, fit for both an afternoon of quiet reading or lively entertaining. At the end of a long day, relax in front of the large HDTV and available Home Theater Sound System with a DVD player.









This complete galley allows for easy meal preparation with desirable amenities such as a microwave/convection oven, three-burner range top, and an available four-door (NA 30A) refrigerator/freezer with an icemaker. The Corian® solid-surface countertops and matching sink covers offer plenty of preparation space, while the drawers on full-extension slides and the pantry provide an abundance of storage space. The movable inTable™ provides additional counter space in the galley (35G).





inTable











Whether you are looking for an extendable U-shaped dinette (30A), an extendable dining table/buffet and chairs with a 40" retractable HDTV (33C), a BenchMark® full comfort dinette (33C and 36V), or the inLounge extendable sofa with the movable inTable (35G), the Sightseer offers a variety of dining arrangements to suit your preference.



## Bedroom



With the walk-around queen or available king bed (NA 30A), you'll enjoy the standard HDTV that is connected to the coach DVD system in comfort. A chest of drawers on most models and spacious wardrobes ensure plenty of space for all of your traveling necessities.



















Thanks to the rearview color monitor system, a six-way power Ultraleather™ driver seat, and easy-to-read controls, you can feel more confident while piloting your Sightseer. Your co-pilot will appreciate the additional space provided by the dash workstation. An iPod®/MP3 input and available SiriusXM™ satellite radio (subscription not included) offer hours of entertainment while on the road. Both cab seats swivel to face the lounge area, making your living space more comfortable and accommodating.















You'll enjoy the outdoors just as much as the indoors with the powered patio awning and the available exterior entertainment center with an HDTV. Large storage compartments with single paddle latches on the doors make it easy to access all of your gear. The exterior service center with color-coded labels and the QuickPort® service connection hatch make hookups quick and uncomplicated.











### **Fiberglass Roof**

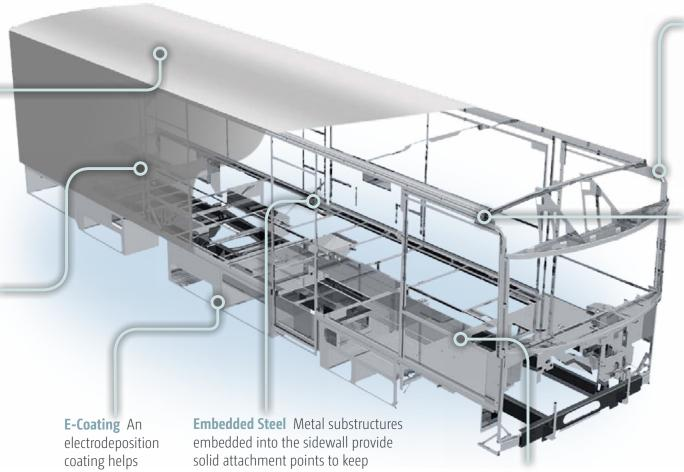
The crowned, one-piece fiberglass roof is backed by a 10-year limited parts-and-labor roof skin warranty.

#### Rubber Can't Cut It

Rubber roofs used by competitors can streak and degrade over time.

#### Thermo-Panel® Sidewalls

By layering fiberglass and high-density block foam insulation with welded aluminum support structures, we create some of the industry's strongest, most durable and lightweight sidewalls.



**Laser-Cut Tubing** 

Precision laser cutters create precise joints in structural steel that are stronger and require less welding.

**Interlocking Joints** 

Specially engineered interlocking joints connect the floor. sidewalls and roof where competitors often rely on simple screws to bear the weight.

protect critical steel components. cabinets and appliances mounted securely in place.

Solid Framework Aluminum extruded in our own facility to our exacting standards creates an extremely strong and solid structural framework.




Every coach—from our smallest Class C to our largest diesel-pusher model—is built to Winnebago Industries'® legendary SuperStructure® construction standards. It's a process developed and refined over more than 50 years of building some of the strongest, most durable coaches in the industry.



**TESTING** Before rolling out of our factories, every coach undergoes an extensive 113-point inspection. Each coach also passes a high-pressure water test that simulates rain at a rate of 50-inches per hour to check for leaks. During the design process, our computer simulations, physical testing center, and rigorous test track ensure each model is built to last.

**DETAILS** At Winnebago Industries, we treat the features you can't see with the same care as the ones you can. Look in the access panels of some of our competitors' coaches and you'll see loose insulation and wires haphazardly strewn about. Winnebago Industries maintains a clean fit and finish throughout so your coach will last for the long haul.

**BUILT IN-HOUSE** We extrude our own aluminum. We rotocast our own plastic components. In fact, we manufacture most of our own parts so they are designed to fit the space, rather than fitting the space to an awkward off-the-shelf component size.






















Visit BetterBuiltRVs.com to gain real insight into what goes into a Winnebago Industries motorhome.

**TAKE A TOUR** We're proud of our processes, state-of-the-art facilities, and the people who make Winnebago Industries number one. We invite you to visit our complex in Forest City, lowa, for a first-hand look at the dedication and technology behind every motorhome we build.







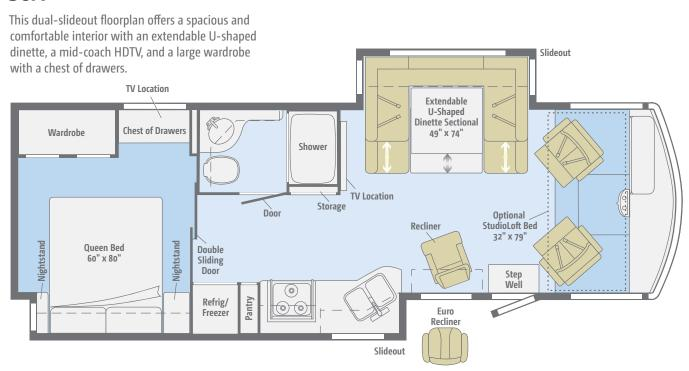






Dimensions shown are for sleeping space only and may vary due to styling differences. Dashed lines denote overhead storage areas. Floorplans and specifications are also available online at **GoWinnebago.com**.

## 30A



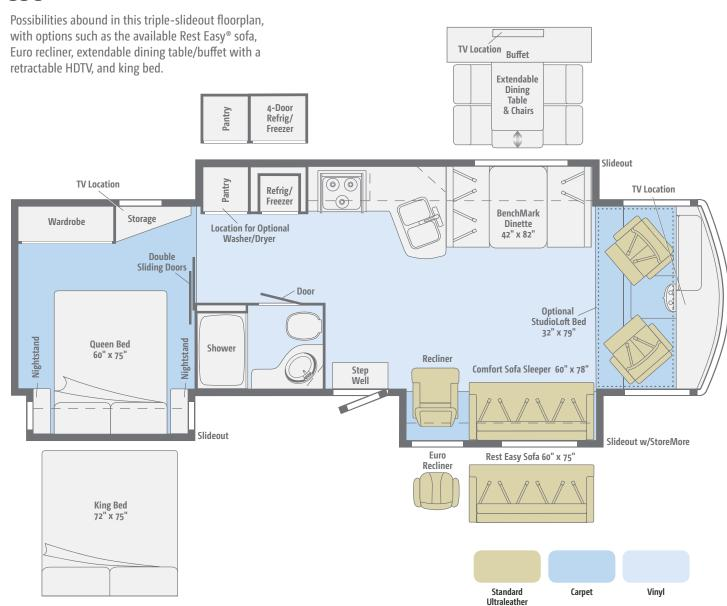






Dimensions shown are for sleeping space only and may vary due to styling differences. Dashed lines denote overhead storage areas. Floorplans and specifications are also available online at **GoWinnebago.com**.

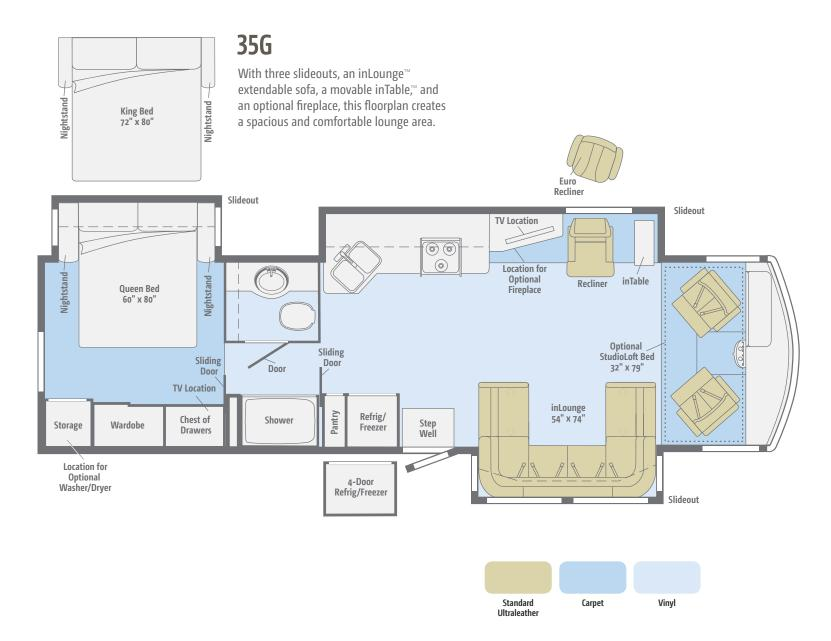
## **33C**







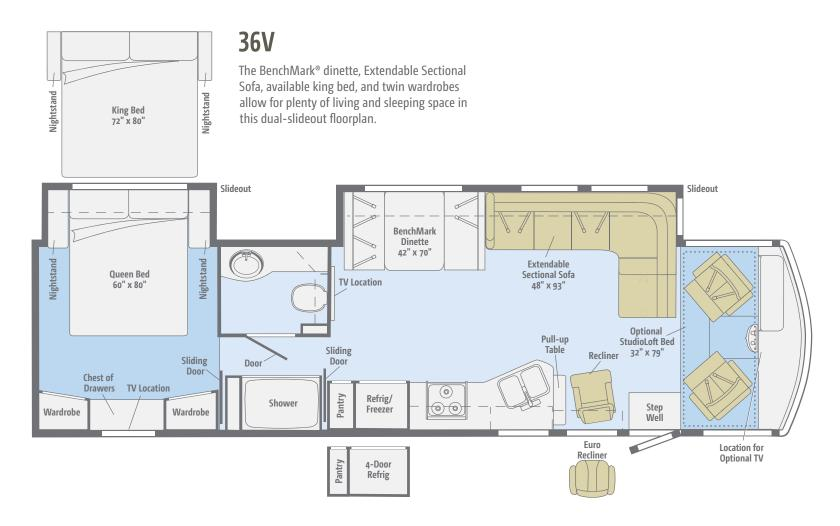
Dimensions shown are for sleeping space only and may vary due to styling differences. Dashed lines denote overhead storage areas. Floorplans and specifications are also available online at **GoWinnebago.com**.







Dimensions shown are for sleeping space only and may vary due to styling differences. Dashed lines denote overhead storage areas. Floorplans and specifications are also available online at **GoWinnebago.com**.










Choose from three fabric collections and four wood finishes, each with Satin Nickel hardware.

## **Arctic**





Honey Cherry



Forest Cherry





Coffee-Glazed Vienna Maple Coffee-Glazed Honey Cherry



Choose from three fabric collections and four wood finishes, each with Satin Nickel hardware.

## **Fracture**





Honey Cherry



Forest Cherry





Coffee-Glazed Vienna Maple

Coffee-Glazed Honey Cherry





Choose from three fabric collections and four wood finishes, each with Satin Nickel hardware.

## **Mountain View**















Vinyl



Main





Vienna Maple



Coffee-Glazed Honey Cherry



Full-body paint comes standard in the style of your choice.













Weights & Measures	30A	<b>33C</b>	35G	36V
Length	31'1"	34'7"	36'5"	37'8"
Exterior Height <sup>1</sup>	12'6"	12'5"	12'4"	12'5"
Exterior Width <sup>2</sup>	8'5.5"	8'5.5"	8'5.5"	8'5.5"
Exterior Storage <sup>3</sup> (cu. ft.)	90.5	104	115.8	180.4
Awning Length	15'/6'	19'	18'	20'
Interior Height	6'8"	6'8"	6'8"	6'8"
Interior Width	8'0.5"	8'0.5"	8'0.5"	8'0.5"
Freshwater Tank Capacity <sup>4</sup> (gal.)	80	73	80	80
Water Heater Capacity (gal.)	6	10	10	6
Holding Tank Capacity - Black/Gray <sup>4</sup> (gal.)	38/53	39/60	38/50	38/50
LP Capacity⁵ (gal.)	18	18	18	18
Fuel Capacity (gal.)	80	80	80	80
GCWR <sup>6</sup> (lbs.)	26,000	26,000	26,000	26,000
GVWR (lbs.)	22,000	22,000	22,000	22,000
GAWR - Front (lbs.)	8,000	8,000	8,000	8,000
GAWR - Rear (lbs.)	15,000	15,000	15,000	15,000
Wheelbase	190"	220"	228"	242"

## Chassis

Ford® F53 Chassis 362-hp 6.8L 3-valve Triton® V10 SEFI engine, TorqShift™ 5-speed automatic transmission w/tow/haul, Hydro-Max power brakes, 4-wheel ABS, 175-amp. alternator

#### 7-pin trailer wiring

**Trailer Hitch**<sup>6</sup> 5,000-lb. drawbar/500-lb. maximum vertical tongue weight

Automatic hydraulic leveling jacks w/3-position controls

Stylized aluminum wheels w/22.5" tires



### **Cab Conveniences**

**Cab seats** adjustable armrests, lumbar support and multi-adjustable slide/recline/swivel

6-way power driver seat

3-point seat belts

Radio/Rearview Monitor System 6" LCD color touch screen, remote, iPod®/MP3 input, rear color camera

Chassis/house battery radio power switch

Power-assist steering w/tilt wheel

12-volt powerpoint

Cruise control

Power mirrors w/defrost and sideview cameras

Map lights

C.B. wire prep

MCD solar/blackout powered front shade

Solar shades for driver and passenger windows

Sideview camera system

**Defroster fans** 

Dash workstation

#### **OPTIONAL EQUIPMENT**

Passenger seat w/footrest

**SiriusXM**<sup>™</sup> **receiver** (subscription not included), remote, iPod interface connector

#### Interior

**32" HDTV, front overhead** (33C) (NA w/optional StudioLoft $^{\text{TM}}$  or optional dining table/buffet w/retractable HDTV)

**42" HDTV, mid-coach** (36V)

42" HDTV mounted to a locking extendable slide system, mid-coach (30A)

**46" HDTV, mid-coach** (35G)

Amplified digital TV antenna system

Entertainment center w/46" HDTV, mid-coach (35G)

LED ceiling lights

**Satellite system ready** (lounge and bedroom)

Soft vinyl ceiling

**MCD solar/blackout roller shades** (lounge, dinette, bath, bedroom)

MCD blackout shades (galley)

OnePlace® systems center

Tinted, dual-glazed, thermo-insulated windows

Powered ventilator fan (bedroom) (35G)





Powered ventilator fan (lounge)

Powered roof vent (bath)

Kev-activated slideroom master lock switch

Video Selection System

Washer/dryer prep (33C, 35G)

#### OPTIONAL EQUIPMENT

StudioLoft

**32" HDTV, front overhead cabinet** (36V) (NA w/optional Studiol off)

**46" HDTV, mid-coach** (36V)

**48" HDTV, mid-coach** (35G)

**Dining table/buffet/chairs w/retractable 39" HDTV** (33C)

**Vinyl floor covering throughout** (cab area and slideouts carpeted)

Stackable washer/dryer (33C, 35G)

Electric fireplace (35G)

Winegard® Mission® automatic satellite TV antenna system

**Home Theater Sound System** amplifier, DVD player, receiver, speakers, and subwoofer

## **Galley**

Corian® solid-surface countertop, backsplash and sink covers

2-door refrigerator/freezer

Microwave/convection oven w/vented range hood

3-burner range top w/cover and storage below

Flip-up countertop extension (33C)

#### OPTIONAL EQUIPMENT

Large-capacity 2-door refrigerator/freezer w/icemaker and water filter (30A)

4-door refrigerator/freezer w/icemaker (33C, 35G, 36V)

3-burner range w/oven

#### Bath

Laminate countertop

Flexible showerhead

Textured glass shower door

Skylight

Porcelain toilet

### **Bedroom**

**Queen bed w/innerspring mattress and underbed storage** (30A, 33C, 36V)

Queen powered bed w/Ideal Rest® Nouveau digital comfort control mattress w/remotes (35G)

Bedspread, pillows, and shams

26" HDTV, DVD cable ready (30A, 33C)

28" HDTV, DVD cable ready (35G, 36V)

#### OPTIONAL EQUIPMENT

King Ideal Rest Nouveau digital comfort control mattress w/remotes (33C, 36V)

Powered king bed w/Ideal Rest Nouveau digital comfort control mattress w/remotes (35G)

King bed w/Ideal Rest Nouveau digital comfort control mattress and underbed storage (33C, 36V)

Queen Ideal Rest Nouveau digital comfort control mattress w/remotes (30A, 33C, 36V)

**28" HDTV, DVD cable ready** (30A, 33C)

### **Exterior**

**Automatic entrance door steps** 

Porch light

**Lighted storage compartments** 

Premium smooth high-gloss skin

KeyOne<sup>™</sup> lock system

Front mud flaps

Ladder

Powered patio awning w/LED lighting

**Additional powered patio awning w/LED lighting** (above entrance door 30A)

Lower front protective mask (w/full-body paint)

#### **OPTIONAL EQUIPMENT**

**Entertainment Center** 32" HDTV w/adjustable bracket, AM/FM stereo, CD/DVD, remote, 2 speakers

## **Heating & Cooling System**

Two high-efficiency roof air conditioners w/Energy Management System

35,000 BTU low-profile ducted furnace (30A, 33C)

40,000 BTU low-profile ducted furnace (35G, 36V)

#### OPTIONAL EQUIPMENT

Two high-efficiency air conditioners w/heat pumps

## **Electrical System**

AC/DC electrical distribution system, 55-amp. converter/charger

50-amp. power cord

5,500-watt Cummins Onan® Marquis Gold™ gas generator

Generator/shoreline automatic changeover switch

Two deep-cycle, Group 31 batteries

Chassis and coach battery disconnect systems

PowerLine® Energy Management System

Automatic dual-battery charge control

Auxiliary start circuit

Exterior antenna jack and AC duplex receptacle

1.000-watt inverter

Generator prep kit

## **Plumbing System**

Service Center color-coded labels, cable TV input, pressurized city water hookup w/diverter valve, 3" drainage valve, portable satellite dish hookup, power cord, 10' sewer hose, QuickPort," exterior wash station w/lighted pump switch

Permanent-mount LP tank

On-demand water pump

TrueLevel<sup>™</sup> holding-tank monitoring system

**Winterization Package** water heater bypass valve and siphon tube

Heated holding-tank compartment

6-gallon 110 V/LP water heater w/motoraid and auto heater (30A, 36V)

10-gallon 110 V/LP water heater w/motoraid and auto heater (33C, 35G)

Gravity water tank fill w/lockable door

Holding tank flushing system

LPG accessory connection (patio area)

## Safety

Child seat tether anchor in forward-facing dinette seat (30A, 36V)

LP, smoke, and carbon monoxide detectors

10 BC fire extinguisher

Ground fault interrupter

High-mount brake lamp

### Warranty<sup>7</sup>

12-month/15,000-mile basic limited warranty<sup>8</sup>
36-month/36,000-mile limited warranty on structure<sup>8</sup>

10-year limited parts-and-labor warranty on roof skin<sup>8</sup>

- 1 The height of each model is measured to the top of the tallest standard feature and is based on the curb weight of a typically equipped unit. The actual height of your vehicle may vary by several inches depending on chassis or equipment variations. Please contact your dealer for further information.
- 2 Floorplans feature a wide-body design over 96." In making your purchase decision, you should be aware that some states restrict access on some or all state roads to 96" in body width. Before making your purchase decision, you should confirm the road usage laws in the states of interest to you.
- 3 The load capacity of your motorhome is designated by weight, not by volume, so you cannot necessarily use all available space when loading your motorhome.
- 4 Capacities are based on measurements prior to tank installation. Slight capacity variations can result due to installation applications.
- 5 Capacities shown are tank manufacturer's listed water capacity (W.C.). Actual filled LP capacity is 80% of listing due to overfilling prevention device on tank.
- 6 Actual towing capacity is dependent on your particular loading and towing circumstances, which includes the GVWR, GAWR, and GCWR as well as adequate trailer brakes. Please refer to the Operator's Manual of your vehicle for further towing information.
- 7 See separate chassis warranty.
- 8 See your dealer for complete warranty information

NA Not Available

Not all items available in combination. See dealer for details.

Winnebago Industries'® continuing program of product improvement makes specifications, equipment, model availability, and prices subject to change without notice. Published content reflects the most current product information at time of printing. Please consult your dealer for individual vehicle features and specifications.



# **GoWinnebago.com Has All The Answers**

Visit **GoWinnebago.com** on your computer, smartphone or tablet for the latest product information and updates.







We back our motorhomes with best-in-class support both before *and* after the sale:

- 12-month/15,000-mile basic limited warranty
- 36-month/36,000-mile limited warranty on structure
- 10-year limited parts-and-labor warranty on roof skin
- Complimentary 24-hour roadside assistance program





- TripSaver® Fast Track Parts guarantees that in-stock warranty parts ship directly to your dealer within 24 hours
- National dealer service network



# Join the Club, Join the Fun

As a Winnebago motorhome owner, you are invited to join the WIT Club. It's a great way to take full advantage of your new coach and meet fun-loving WIT Club members from across the country who make motorhome adventures a way of life.



#### **Members enjoy:**

- Caravans and rallies
- Newsletters
- Local and state group activities
- RV travel benefits

See more at WITclub.com



### **Grand National Rally**

In 1969, two things happened: Neil Armstrong took mankind's first steps on the moon, and Winnebago Industries' WIT Club launched its first Grand National Rally in Forest City, Iowa. Every year since then, thousands of rally-goers connect with old friends to enjoy concerts, tours, activities, and more. Blast off for an adventurous week in July to celebrate 45 years of interstate land roving at the 2014 "Out of This World" Grand National Rally. It's a mission you'll never forget!